

ImagedeskE ii

COLLABORATORS			
	TITLE :		
ACTION	NAME	DATE	SIGNATURE
WRITTEN BY		April 16, 2022	

REVISION HISTORY			
NUMBER	DATE	DESCRIPTION	NAME

ImagedeskE

# **Contents**

1	Imag	gedeskE	1
	1.1	ImagedeskE.guide	1
	1.2	ImagedeskE.guide/M1_INTRD	2
	1.3	ImagedeskE.guide/M2_REQUI	3
	1.4	ImagedeskE.guide/M3_INSTL	3
	1.5	ImagedeskE.guide/M4_FASTE	4
	1.6	ImagedeskE.guide/M5_TOUSE	6
	1.7	ImagedeskE.guide/M50	7
	1.8	ImagedeskE.guide/M51	8
	1.9	ImagedeskE.guide/M52	9
	1.10	ImagedeskE.guide/M521	9
	1.11	ImagedeskE.guide/M522	11
	1.12	ImagedeskE.guide/M523	13
	1.13	ImagedeskE.guide/M53	14
	1.14	ImagedeskE.guide/M531	15
	1.15	ImagedeskE.guide/M5311	15
	1.16	ImagedeskE.guide/M5312	15
	1.17	ImagedeskE.guide/M5313	16
	1.18	ImagedeskE.guide/M5314	16
	1.19	ImagedeskE.guide/M5315	16
	1.20	ImagedeskE.guide/M5316	17
	1.21	ImagedeskE.guide/M5317	17
	1.22	ImagedeskE.guide/M5318	17
	1.23	ImagedeskE.guide/M5319	17
	1.24	ImagedeskE.guide/M532	18
	1.25	ImagedeskE.guide/M5321	18
	1.26	ImagedeskE.guide/M5322	18
	1.27	ImagedeskE.guide/M5323	18
	1.28	ImagedeskE.guide/M5324	19
	1.29	ImagedeskE.guide/M533	19

ImagedeskE iv

1.30	ImagedeskE.guide/M5331	19
1.31	ImagedeskE.guide/M5332	19
1.32	ImagedeskE.guide/M5333	20
1.33	ImagedeskE.guide/M5334	20
1.34	ImagedeskE.guide/M534	21
1.35	ImagedeskE.guide/M5341	21
1.36	ImagedeskE.guide/M5342	21
1.37	ImagedeskE.guide/M5343	21
1.38	ImagedeskE.guide/M535	22
1.39	ImagedeskE.guide/M5351	22
1.40	ImagedeskE.guide/M5352	22
1.41	ImagedeskE.guide/M5353	23
1.42	ImagedeskE.guide/M5354	23
1.43	ImagedeskE.guide/M5355	23
1.44	ImagedeskE.guide/M5356	23
1.45	ImagedeskE.guide/M5357	23
1.46	ImagedeskE.guide/M54	24
1.47	ImagedeskE.guide/M55	24
1.48	ImagedeskE.guide/M6_AREXX	26
1.49	ImagedeskE.guide/M61	26
1.50	ImagedeskE.guide/M62	27
1.51	ImagedeskE.guide/M63	28
1.52	ImagedeskE.guide/M631	30
1.53	ImagedeskE.guide/M632	30
1.54	ImagedeskE.guide/M633	31
1.55	ImagedeskE.guide/M634	31
1.56	ImagedeskE.guide/M635	32
1.57	ImagedeskE.guide/M636	32
1.58	ImagedeskE.guide/M637	33
1.59	ImagedeskE.guide/M638	33
1.60	ImagedeskE.guide/M639	34
1.61	ImagedeskE.guide/M63A	34
1.62	ImagedeskE.guide/M63B	35
1.63	ImagedeskE.guide/M63C	35
1.64	ImagedeskE.guide/M63D	36
1.65	ImagedeskE.guide/M63E	36
1.66	ImagedeskE.guide/M63F	37
1.67	ImagedeskE.guide/M63G	37
1.68	ImagedeskE.guide/M63H	38

ImagedeskE v

1.69 ImagedeskE.guide/M63I	. 38
1.70 ImagedeskE.guide/M63J	. 39
1.71 ImagedeskE.guide/M63K	. 40
1.72 ImagedeskE.guide/M63L	. 40
1.73 ImagedeskE.guide/M63M	. 41
1.74 ImagedeskE.guide/M63N	. 42
1.75 ImagedeskE.guide/M63O	. 43
1.76 ImagedeskE.guide/M63P	. 44
1.77 ImagedeskE.guide/M63Q	. 44
1.78 ImagedeskE.guide/M63R	. 45
1.79 ImagedeskE.guide/M63S	. 46
1.80 ImagedeskE.guide/M63T	. 47
1.81 ImagedeskE.guide/M63U	. 47
1.82 ImagedeskE.guide/M63V	. 48
1.83 ImagedeskE.guide/M63W	. 48
1.84 ImagedeskE.guide/M63X	. 49
1.85 ImagedeskE.guide/M63Y	. 49
1.86 ImagedeskE.guide/M7_TOOLS	. 50
1.87 ImagedeskE.guide/M71	. 50
1.88 ImagedeskE.guide/M72	. 51
1.89 ImagedeskE.guide/M73	. 51
1.90 ImagedeskE.guide/M74	. 52
1.91 ImagedeskE.guide/M75	. 53
1.92 ImagedeskE.guide/M76	. 54
1.93 ImagedeskE.guide/M77	. 55
1.94 ImagedeskE.guide/M8_REGIS	. 56
1.95 ImagedeskE.guide/M9_UPDAT	. 56
1.96 ImagedeskE.guide/MA_RIGHT	. 56
1.97 ImagedeskE.guide/MA1	. 57
1.98 ImagedeskE.guide/MA2	. 57
1.99 ImagedeskE.guide/MA3	. 58
1.100ImagedeskE.guide/MA4	. 58
1.101ImagedeskE.guide/MB_HISTO	. 58
1.102ImagedeskE.guide/MC_THANX	. 63
1.103ImagedeskE.guide/MD AUTOR	. 63

ImagedeskE 1 / 63

# **Chapter 1**

# **ImagedeskE**

### 1.1 ImagedeskE.guide

```
ImageDesk
```

An utility for cataloging graphics archives

Version 2.0

(C) Copyright 1994-1995 Reinhard Haslbeck

SHAREWARE

Introduction

What is ImageDesk good for

System Requirements

Minimum requirements on your Amiga

Installation

If not already done

Quick Start

For the impatient ones

Usage in General

Description of ImageDesk's functionality

AREXX Port

Conventions and command descriptions

Catalog Tools

Tools for touching up catalog files

ImagedeskE 2 / 63

How to Register
How do I get my keyfile

Updates
Where can I get the latest releases

Legal Stuff
Copyright, Liability and Trademarks

Releases
What has changed

Thanks
Do not forget to read this

If you want to contact me

### 1.2 ImagedeskE.guide/M1\_INTRD

Author

ImageDesk is a program to catalog graphics archives by generating small representations of pictures, so called thumbnails. Those thumbnails are internally being expanded into objects which include all essential data of its represented picture. These can be combined into loadable and savable thumbnail catalogs in which XPK compression is supported to reduce memory consumption on storage medias. The catalogs are directory orientated, this means the pictures of all included thumbnails are in the same directory path. the following picture types are supported and will be recognized automatically:

```
* IFF ILBM (color mapped, EHB, HAM, HAM8, DEEP, DCOL)

* GIF (87a, 89a)

* JPEG (1)

* PCX (1 bit upto 32 bit)

* BMP (4,8 and 24 bit, OS/2 and Windows formats, unpacked only)

* PCD (upto BASE size)

* PNM (P4, P5 und P6)
```

ImagedeskE 3 / 63

#### \* TARGA

The corresponding picture of a thumbnail object can be shown if requested. Therefore two internal viewers, the window and the screen viewer, exist for each above mentioned format. The latter are able to view Images on CyberGraphics, Picasso or standard 8 bit screens, but it is also possible to specify external viewers or AREXX programs which ImageDesk will call on demand.

----- Footnotes -----

(1) ImageDesk needs the "Tower JPEG Codec Class" from Christoph Feck for its JPEG support.

### 1.3 ImagedeskE.guide/M2\_REQUI

To figure a thumbnail image on the desk, ImageDesk needs an Intuition Screen with 256 colors. Hence the minimum requirements of Kickstart version is 3.0 (V39) or higher, and of the graphics hardware the ability to provide 8-bit Intuition screens.

This distribution contains two versions of ImageDesk. One is compiled for standard systems with a 68000 CPU, the other version has been optimized for 68020 processors, but should run on 030 and 040 systems too. A coprocessor is not required (ImageDesk makes no use of floating point arithmetic).

In quiet state the program allocates about 1MB of system memory, but during loading or generating catalogs the memory consumption will increase drastically. For calculating the thumbnail images it is necessary to extend all pixel data to a bitdepth of 24, additionally catalogs are being held in a buffer, therefore at least 4MB of continous memory is recommended.

### 1.4 ImagedeskE.guide/M3\_INSTL

The installation procedure is handled completely by the Commodore Installer. You just have to double-click one of the Install.Deutsch or Install.English icons in the ImageDesk drawer.

To install the "Tower JPEG Codec Class" (which is necessary for ImageDesk's JPEG support) just double-click the Install icon in the JPEG Codec drawer. If the JFIF DataType by Christoph Feck has been

ImagedeskE 4 / 63

installed already, It is not necessary to do this installation procedure.

### 1.5 ImagedeskE.guide/M4\_FASTE

# Quick Start \*\*\*\*\*\*\*

ImageDesk can be started from the Shell, or from the WorkBench. In both cases the same arguments and tooltypes are supported.

#### PREFS=<FileName>

ImageDesk opens the prefs file <FileName>

#### CATFILE=<FileName>

 $\label{thm:local_local_local} Image Desk \ \mbox{opens the catalog} \ \mbox{`FileName'} \ \mbox{immediately after the} \\ Image Desk \ \mbox{startup}$ 

#### REXXFILE=<FileName>

ImageDesk executes the AREXX program <FileName> immediately after
the ImageDesk startup

#### LOGFILE = < FileName >

ImageDesk creates an error report file

#### VILLAGEMODE

For Picasso users only: ImageDesk starts in Village mode (default is CyberGraphics mode)

If no prefs file was specified, ImageDesk will look for the file ImageDesk.idprefs in the program directory. Should no valid prefs file be found, ImageDesk asks via requester for the screen and font to be used. If it gets all required resources, the screen will be opened and all available functions will be accessable by the menu (and partly by hotkeys too).

# Menu: Project

#### New (<R-Amiga>+<N>)

First of all a requester asks for path and pattern of files to be processed. If this requester is confirmed positively ImageDesk closes the current catalog buffer, opens a new one, generates a thumbnail object for all selected and supported images, adds it to the new buffer, and lets it appear on the desk.

#### Open (<R-Amiga>+<O>)

Opens a requester which allows you to select a formerly generated catalog file. An already opened catalog buffer will be closed first.

#### Close (<R-Amiga>+<C>)

If a catalog buffer is active it will be closed and its memory will be freed.  $\,$ 

ImagedeskE 5 / 63

Save as... (<R-Amiga>+<S>)

Saves the current catalog buffer into one single file. You will be prompted for a file name by a requester.

Generate Catalog (<R-Amiga>+<G>)

Similar to New, but additionally you will be prompted for the file name the catalog file will get because the catalog will be saved immediately. In opposition to New, the catalog can be split into more partitions if necessary.

Execute Arexx (<R-Amiga>+<X>)

Executes the AREXX script selected in a file requester.

Information

Informs you about the current program state.

About.

No comment.

Quit (<R-Amiga>+<Q>)

Quits ImageDesk after a confirmation request.

Menu: Edit Page

Add Thumbnail (<R-Amiga>+<A>)

A single picture thumbnail object will be created and added to the current screen page. It will not be included in the catalog buffer.

Remove Thumbnail (<R-Amiga>+<R>)

The next selected thumbnail object will be removed from the desk.

Clean Whole Desk (<R-Amiga>+<D>)

After an optional confirmation request, all of the thumbnail objects on the desk will be removed.

Mark & Delete (<R-Amiga>+<M>)

First of all the thumbnail objects to be removed have to be marked by a mouse click. If this menu item is selected again all marked Thumbnails will be removed from the desk.

Menu: Navigate

Next Page (<R-Amiga>+<+>)

Turns to the next screen page within the catalog buffer.

Next Page (<R-Amiga>+<->)

Turns to the previous screen page within the catalog buffer.

Select Range... (<R-Amiga>+<L>)

Opens a special requester which enables you to select a range within the catalog buffer. All thumbnails in this range will then be shown.

ImagedeskE 6 / 63

Catalog Browser... (<R-Amiga>+<B>)

The catalog browser provides a quick overview of a catalog. Besides the thumbnail image, all available data of the corresponding pictures will be displayed.

Menu: View Images

Single File (<R-Amiga>+<V>)

Views a choosen picture if its format is known by ImageDesk.

Path Contents (<R-Amiga>+<P>)

Works like Single File, but every filename is which visible in the file requester will be processed.

Selected Thumbnails (<R-Amiga>+<T>)

First of all, the desired thumbnail objects have to be marked by a single click on its image, after that this menu item needs to be selected again. Now all pictures which belong to the marked objects will be viewed one by one.

Menu: Preferences

System Prefs (<R-Amiga>+<?>)

Opens a window for changing the system preference settings.

Viewer Prefs (<R-Amiga>+<!>)

Opens a window for changing the viewer preference settings.

Thumbnail Prefs (<R-Amiga>+<=>)

Opens a window for changing the thumbnail preference settings.

Confirmation Requests

If this menu item is checked, nearly everytime before a Clean Whole Desk or before closing the catalog buffer, a security requester will prompt you for confirmation.

Load Prefs

Load in other preference files.

Save Prefs

Saves the current preference settings.

Reset to defaults

Overrides the current preference settings, and uses default values. Screen size and font will be asked for by a requester.

## 1.6 ImagedeskE.guide/M5\_TOUSE

Usage in general

\*\*\*\*\*\*

ImagedeskE 7 / 63

Program concept

Thumbnail objects, catalogs ...

Starting ImageDesk
Stack size, tooltypes ...

Configure ImageDesk

Adjust to your own requirements

Menii

The menu structure

Restrictions

...of the unregistered version

Hints on usage
Tips and hints

### 1.7 ImagedeskE.guide/M50

Program concept

This section should illustrate how ImageDesk handles things internally, and should explain some concepts to avoid misunderstandings.

As already described in the Introduction section, ImageDesk creates small images from picture files which are commonly known as thumbnails. The pixel data of a thumbnail and, some essential data of the original picture, is grouped together into a data compound which will henceforth be called a thumbnail object.

Several thumbnail obects can be summarized into thumbnail catalogs. Once generated, such catalogs can be loaded or saved at any time. Sometimes the thumbnail objects of a catalog will be called catalog entries.

To limit the memory consumption, and to simplify the administration, a catalog has some restrictions

- $\mbox{-}$  All thumbnail entries will have the same basic size for width and height.
- The catalogs are directory oriented. This means a catalog may only have entries whose original pictures are stored in the same directory.

In comparison, the visible thumbnails on the desk may come from various directories. Therefore ImageDesk has no function to save all of the thumbnails currently visible.

Starting with ImageDesk 2.0, it is possible to switch over to another

ImagedeskE 8 / 63

screen page within a catalog. Therefore it is necessary to hold a catalog completely in memory (catalog buffer) which increases the memory consumption of ImageDesk.

At the end of this section I want to point out that ImageDesk is not a picture database. The catalog entries don't have a fixed size and they are stored sequentially. For that reason it is quite complicated to implement insert, delete or sort functions. But the Catalog Tools can be used for a rudimentary handling of catalogs.

### 1.8 ImagedeskE.guide/M51

# Starting Imagedesk

Due to my experiences, the stacksize is not growing much beyond the 2KB border. Therefore the default size of 4096 Bytes will be sufficient in most cases. If you work mainly with images much wider than 1000 pixels it is recommended that you increase the stacksize to 8KB.

ImageDesk could be started from a shell or by Workbench. Currently there are five arguments and tooltypes, resp., allowed:

#### PREFS=<FileName>

ImageDesk tries to load the prefs file <FileName> at the startup. If this file could not be found or if it is not a valid ImageDesk prefs file, default values will be used. Prefs files created with ImageDesk 1.3 or older are not supported any longer.

#### CATFILE = < FileName >

ImageDesk opens the catalog file <FileName> immediately after starting up.

#### REXXFILE = < FileName >

ImageDesk executes the  $\mbox{\sc AREXX}$  program <FileName> immediately after starting up.

#### LOGFILE = < FileName >

While ImageDesk generates thumbnail catalogs it does not allow requesters to pop up. To get informed about which files haven't been processed, ImageDesk optionally creates an error report. This report is in an ASCII text file and will be saved as <FileName>.

#### VILLAGEMODE

(for usage with a picasso graphics board only) If the CyberGraphics software is installed on the system, ImageDesk will use it for its special screens in 8/15/16 or 24 bitdepth by default. if VILLAGEMODE is set, it will try to use the standard Picasso drivers instead.

If no configuration file has been specified at programstart, ImageDesk will try to find the file ImageDesk.idprefs in the program directory.

ImagedeskE 9 / 63

The first time you start ImageDesk it won't, of course, find a configuration file. In this case ImageDesk reports about it, and you will be asked for screen mode and screen font. The other values will be set to defaults. Before exiting ImageDesk asks you for saving the last used preference settings. If ImageDesk is started the first time, it is recommended to set all the preferences values to your own requirements by selecting the menu items System Prefs, Viewer Prefs, and ThumbNail Prefs (see also Configuration).

### 1.9 ImagedeskE.guide/M52

Configuration

=========

The configuration adjustments in ImageDesk have been splitted in three major groups:

- \* System preferences
- \* Viewer preferences
- \* Thumbnail preferences

Therefore, three preferences windows are available:

System Prefs

Viewer Prefs

Thumbnail Prefs

### 1.10 ImagedeskE.guide/M521

System Prefs

The valid screen mode data is displayed in the frame titled Screen. A mouse click on the ?-button opens a screen mode requester where a new screen mode can be selected. It is also possible to choose higher values for width and height than the screen's visible sizes. In this case it will be opened as an autoscroll screen.

The frame titled Font can be handled the same way. Here, the font for the screen and the windows of ImageDesk is displayed and can be changed.

Caution: If screen mode or font has been changed and you leave this window by pressing the USE or SAVE button, all thumbnail objects will be removed.

ImagedeskE 10 / 63

The third framed area of this window groups some gadgets where you can choose the XPK mode to use, an encryption password if supported, and specify the efficiency of packing. If XPK is not installed these gadgets are disabled.

Other preference gadgets which could not be classified to a specific group are:

### Save Project Icons

This gadget determines if an icon should be created for each generated catalog file. Creating project icons for each catalog file has a big advantage. Later, it is possible to start ImageDesk and load a catalog file with a single mouse click.

#### Use XPK for Catalogs

This gadget is displayed disabled if XPK has not been installed. Otherwise, it determines if XPK is used for saving catalog files.

#### Print Execution Command

This Gadget is significant if extenal viewers are used. If it is selected, the executed command will be printed in the output window.

#### Default Action

This cycle gadget determines what happens if a thumbnail object has been clicked. Possible choices are:

- View Image Views the corresponding image immediately.
- Execute AREXX Runs an AREXX script, specified in Default AREXX Script. The script will receive file name and image type of the original picture.
- Requester An information window opens which shows all essential attributes of the image represented by the clicked thumbnail object:
  - \* File name of the original image
  - \* Path of the file
  - \* Type of the image (IFF, JPEG, GIF...)
  - \* Image width in pixels
  - \* Image height in pixels
  - \* Original bitdepth of the image
  - \* Does the image file contain a color palette

Clicking the button Very Interesting will close the window and nothing else will happen. The buttons View Image and Execute AREXX will operate as described above.

#### Default AREXX Script

This string gadget is used to specify the AREXX script which has

ImagedeskE 11 / 63

to be executed if Default Action is set to Execute AREXX. Clicking the ?-button opens a file requester for choosing the script name.

#### Output Window

Here the string for specifiying the attributes of the external viewer console window has to be edited. It is very important for this string to contain SCREEN=IMAGEDESK at the end. Otherwise, this console window won't open on ImageDesk's screen.

#### Max. entries per catalog

This is a slider gadget which allows you to change the entry limit of the catalog files. If a scanned directory contains more entries than specified here, enough catalog files will be generated as necessary to store all of its thumbnails. Should more than one catalog file be used for a single scan, the files will be numbered and its filename will get this number as a file name extension.

There are four additional buttons, horizontaly spreaded at the bottom of the window:

Save

The current configuration will be saved, the window is closed, and the changed values will be used in ImageDesk.

Use

The edited configuration is used immediately and the window is closed.

Load

You will be prompted in a filerequestor for a prefs file which is loaded afterwards. The window remains open to let the user make further changes to the loaded prefs.

Cancel

The window is closed, all changes will be dismissed.

### 1.11 ImagedeskE.guide/M522

Viewer Prefs

This window is used to select which viewer is used for each supported image format. To select, click on one radio button for custom screen, external or window.

#### Remarks:

\* If the 'Tower JPEG Codec' has not been installed, the corresponding buttons are disabled.

To specify an external viewer, you have to type the viewer name and the arguments you want to use. Instead of a file name type %s. A small example:

ImagedeskE 12 / 63

Suppose you want to use the picture viewer called GigaView and usally you would call this viewer by typing:

GigaView <FileName> SCREENBEHIND
In the corresponding gadget you would have to type the following string:

GigaView %s SCREENBEHIND

Caution: you have to use the whole path instead of the viewer name only. Otherwise ImageDesk may not find it.

The preferences in the framed area named Internal Viewer Prefs are meaningless for external viewers and partly meaningless for most image formats.

#### Display Screens

With this cycle gadget you tell ImageDesk how to determine the custom screens for displaying the images.

- autoscreen ImageDesk tries to find optimal values for screen mode and screen size by itself.
- requester Everytime an image has to be displayed, the user will be asked for a screen mode by a requester.
- global Fixed screen IDs will be used. The user is responsible for Global CLUT Screen and Global DCOL Screen to have valid values.

#### Display Size

Which size the images should be displayed in is set here. These values are meaningless for the external viewers.

- original The image will be displayed in original size.
- small The image will be displayed in half the hight and half the width.
- tiny The image will be displayed in a quarter the hight and a quarter the width. Caution: The values in Display Size are only meaningful for the image formats PCD and JPEG.

### Orientation

These adjustments will cause the following:

- Auto Tries to find out the orientation by itself.
- Force Landscape PCD only: Displays images in landscape mode.
- Force Portrait PCD only: Displays images in portrait mode.
- Upside Down Displays images mirrored to the x-axxis.
- Left to Right PCD only: Displays images mirrored to the y-axxis.

ImagedeskE 13 / 63

#### Global CLUT Screen

After clicking on the ?-button a screen requester appears where you have to choose an 8-bit screen. This selected screen mode is used for displaying all images containing up to 256 colors. This setting is only significant if Display Screens is set to global.

#### Global DCOL Screen

Same as Global CLUT Screen, with the difference that a screen mode for all images containing more than 256 colors has to be choosen.

Remark: it is quite possible to choose an 8-bit screen mode, but the display quality will be not very satisfying.

#### Dither 8-Bit Displays

If this gadget is checked, the images in 8 bit illustration (this is valid for the window viewers and for the 8-bit screen viewers) are displayed dithered. This improves the display quality of the image, but slows down the procedure a bit. Only images which contain more than 256 colors will be dithered. This means all 15/16/24/32 bit pictures and HAM images.

#### Use Original Palette

If checked, this gadget says that the window viewers will use the original color palette of the pictures. Therefore, it is meaningful for images which only contain up to 256 colors. If 'Use Original Palette' is activated, ImageDesk temporarily switches its palette to the one of the picture. This will cause a somewhat strange looking user interface but it will decrease the the time for building up an image dramatically and will avoid quality losses. In the other case the image will be converted to 24-bit RGB row by row and scaled to 8-bit RGB, afterwards (for the insiders: RRRGGGBB).

#### Delay

The maximum duration time an image has to be displayed (in 1/10 seconds). After all, the display could be closed at any time (any keystroke or mouse button when screen viewers are used, ESC-key or CloseGadget when the Window viewers are used).

The four additional buttons SAVE, USE, LOAD and CANCEL have the same meaning as they have in the System Prefs window.

### 1.12 ImagedeskE.guide/M523

Thumbnail Prefs

In this window it has to be choosen how the thumbnail objects have to be presented or rendered.

The upper three gadgets are responsible for the font which is used for printing the file name below a thumbnail image (if desired). This font has to be selected the same way as described in System Prefs.

ImagedeskE 14 / 63

The next four gadgets have the following meaning:

#### Dither Thumbnail Images

Since ImageDesk has to deal with a limited number of colors, the thumbnail images are not always in the best quality, especially if the images contain fine colour runs. If FLOYD or ORDERED has been selected in this cycle gadget, a bigger colorspace is simulated by the use of dithering. However, using dithering does not always result in a better quality of the thumbnail images, as the pixelspace is to small to cheat the eyes perfectly.

#### Show File Names

If selected, file names will be displayed below the thumbnail images.

#### HiQuality

This switch is just relevant for the formats PCD and JPEG. If it is activated the original images will be used for calculating the thumbnail images instead of reading them in already scaled.

Remark: HiQuality requires much more memory and rendering time while calculating thumbnail images for the above mentioned formats.

#### Thumbnail Size

This cycle gadget determines the basic size of the thumbnails.

Remark: For performance and quality reasons the thumbnail images won't always get exactly the specified size.

The four additional buttons SAVE, USE, LOAD and CANCEL have the same meaning as they have in the other prefs windows.

Caution: If you have made changes in this window, it may be necessary to remove all active thumbnail objects from the screen. Otherwise all changes will be dismissed.

# 1.13 ImagedeskE.guide/M53

Menu

\_\_\_\_

Project

Edit Page

Navigate

View Images

Preferences

ImagedeskE 15 / 63

### 1.14 ImagedeskE.guide/M531

Project

\_\_\_\_\_

New	Α	N
Open	Α	0
Close	Α	С
Save as	A ~~/	S ~~~~
Generate Catalog		
Execute Arexx		X ~~~~
Information		
About	~ ~ /	~~~~
Quit	Α	Q

### 1.15 ImagedeskE.guide/M5311

New

. . .

First of all a requester asks for path and pattern of files to be processed. If this requester is confirmed positively, ImageDesk closes the current catalog buffer and opens a new one. After that it generates a thumbnail object for all selected and supported images, adds it to the new buffer and lets it appear on the desk.

# 1.16 ImagedeskE.guide/M5312

Open

. . . .

An ImageDesk catalog file will be loaded into a new catalog buffer if the selected file is identified as a correct catalog. A formerly opened catalog buffer will be closed before the new one is opened.

ImagedeskE 16 / 63

### 1.17 ImagedeskE.guide/M5313

Close

If there is an active catalog buffer it will be closed after a optional confirmation request. Its allocated system memory will be freed.

### 1.18 ImagedeskE.guide/M5314

Save as...

Saves the current catalog buffer into one single file. You will be prompted for a file name by a requester. It takes care of the XPK Prefs, but ignores the value in max. entries per catalog.

### 1.19 ImagedeskE.guide/M5315

Generate Catalog

This menu item branches into two subitems:


- \* Show Thumbnails First a file name is requested for the catalog file to be generated. After this another requester opens where path and pattern for the picture files can be choosen. Any additionally selected files will be ignored. If the OK-button has been pressed, ImageDesk starts to examine all of the files listed in the requester for being in a supported format. In each case in which they are a supported format, a thumbnail object will be generated which appears as an intuition gadget on the screen and which will be added to the catalog buffer.
- \* Hidden Acts exactly like Show Thumbnails, but the generated thumbnail images won't appear on the desk.

The process monitor which appears during the generation process helps by estimating the current state of the procedure. To stop the thumbnail generation, press the ESC-key and it will be interrupted on the next possible point of time. Generate Catalog takes care of the XPK Prefs and max. entries per catalog in System Prefs.

Remark: If the generation process has been interrupted, all former generated objects will be saved correctly.

ImagedeskE 17 / 63

### 1.20 ImagedeskE.guide/M5316



Executes an Arexx script which has to be selected by a file requester

### 1.21 ImagedeskE.guide/M5317

```
Information
.....
```

Opens a information window which tells:

- \* Name of the public screen
- \* Name of the AREXX port
- \* Graphics board mode
- \* Currently valid thumbnail sizes
- \* Available memory
- \* Thumbnail deskspace
- \* Number of thumbnail objects used

### 1.22 ImagedeskE.guide/M5318

About ....

Opens a information window which tells about program version, author and wether you are a registered user.

### 1.23 ImagedeskE.guide/M5319

Quit

Exits ImageDesk after a confirmation request. The current preference settings can be saved before you exit.

ImagedeskE 18 / 63

### 1.24 ImagedeskE.guide/M532

Edit Page

The menu items contained here are for adding or removing thumbnail objects from the desk. It will not have any effects on the catalog buffer.

Add Thumbnail A A

Remove Thumbnail A R

Clean Whole Desk A D

Mark & Delete A M

### 1.25 ImagedeskE.guide/M5321

Add Thumbnail

A file name for a picture is requested and a thumbnail object will be generated for it on the desk.

# 1.26 ImagedeskE.guide/M5322

Remove Thumbnail

The thumbnail object selected next will be removed from the desk.

## 1.27 ImagedeskE.guide/M5323

Clean Whole Desk

All thumbnail objects will be removed form the desk. Depending on the current preferences a confirmation request is made before the operation is performed.

ImagedeskE 19 / 63

### 1.28 ImagedeskE.guide/M5324

Mark & Delete

First of all, ImageDesk turns into a marking mode. You will be prompted to mark all thumbnail objects you want to remove by clicking them with the mouse. ImageDesk confirms this by rendering a frame around the object. At this point of time it is still possible to unmark selected objects by clicking them again. If the marking procedure is finished this menu item has to be choosen again and all marked objects will be removed.

### 1.29 ImagedeskE.guide/M533

Navigate

Next Page A +

Previous Page A -

Select Range... A L

Catalog Browser A B

# 1.30 ImagedeskE.guide/M5331

Next Page

Turns to the next screen page within the catalog buffer.

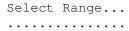
# 1.31 ImagedeskE.guide/M5332

Previous Page

Turns to the previous screen page within the catalog buffer.

ImagedeskE 20 / 63

### 1.32 ImagedeskE.guide/M5333



Opens a special requester which enables you to select a range within the catalog buffer. All thumbnails of this range will be shown afterwards.

### 1.33 ImagedeskE.guide/M5334

```
Catalog Browser
```

The Catalog Browser provides a quick overview of a catalog. It makes no use of the catalog buffer so it asks for a catalog file before opening its window. This window shows the global catalog data in the upper area:

- \* catalog name
- \* number of entries
- \* basic thumbnail sizes
- \* directory path of the images

In the middle part of the window the thumbnails image is figured on the left side. next to it the data of the current thumbnails is shown:

- \* picture name
- \* picture type
- \* picture height, width, depth
- \* colortable information

On the right side a listview gadget is located in which all available thumbnail entries are listed. Switching to another thumbnail is either possible by clicking it with the mouse button or by using the cursor keys.

Bellow this four buttons are located:

- \* Load New Loads a new catalog into the browser
- \* To Desk Copies the current thumbnail to the desk
- \* View Image Views the corresponding picture of the current thumbnail
- \* Close leaves the browser window

ImagedeskE 21 / 63

### 1.34 ImagedeskE.guide/M534

View Images

The menu items contained here serve for viewing pictures. The adjustments made in the Viewer Prefs are responsible for the viewers behavior. All internal viewers can be interrupted at any time by pressing the <ESC>-Key.

Single File A V

Path Contents A P

Selected Thumbnails A T

### 1.35 ImagedeskE.guide/M5341

Single File

You will be prompted for a file name of an image file. If it is a supported type it will be displayed.

### 1.36 ImagedeskE.guide/M5342

Path Contents

Acts like Single File, but all files shown in the filerequester's listview will be processed. During this procedure, a process monitor is present in order to inform you about the current process state. To interrupt it ESC-key.

# 1.37 ImagedeskE.guide/M5343

Selected Thumbnails

First of all, ImageDesk turns into a marking mode. You will be prompted to mark all thumbnail objects you want by clicking them with the mouse. ImageDesk confirms this by rendering a frame around the object. At this point of time it is still possible to unmark selected objects by clicking them again. If the marking procedure is finished this menu

ImagedeskE 22 / 63

item has to be choosen again and all images which belong to the marked objects will be displayed one by one.

A?

### 1.38 ImagedeskE.guide/M535

Preferences

System Prefs

Viewer Prefs A!

Thumbnail Prefs A=

Confirmation Requests

Load Prefs

Save Prefs

Reset to defaults

# 1.39 ImagedeskE.guide/M5351

System Prefs

Opens the window for changing the system preferences (see also System Prefs in Configuration).

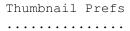
# 1.40 ImagedeskE.guide/M5352

Viewer Prefs

Opens the window for changing the viewer preferences (see also Viewer Prefs in Configuration).

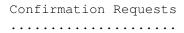
ImagedeskE 23 / 63

### 1.41 ImagedeskE.guide/M5353



Opens the window for changing the thumbnail preferences (see also  $\mbox{ThumbNail Prefs}$  in Configuration).

### 1.42 ImagedeskE.guide/M5354



If this item is checked, everytime a Clean Whole Desk operation is made or the catalog buffer has to be closed, the user will be prompted for confimation before it occurs (ignored during thumbnail generation).

### 1.43 ImagedeskE.guide/M5355

Load Prefs

This menu item serves for loading a formerly saved configuration. The file name for the prefs file will be asked for by a requester.

# 1.44 ImagedeskE.guide/M5356

Save Prefs

You will be prompted for a file name which will be used for saving the current configuration.

# 1.45 ImagedeskE.guide/M5357

Reset to defaults

The current configuration will be replaced by the default values. Screen mode and font will be asked for by requester.

ImagedeskE 24 / 63

### 1.46 ImagedeskE.guide/M54

Restrictions

Without a personal key file, ImageDesk does not offer its whole functionality. The restrictions in particular:

- \* Sometimes a 'NervRequester' will appear.
- \* The generation of catalogs is limited to 39 entries.
- \* ImageDesk reads 38 thumbnail entries per catalog at most.
- \* The funtction Save as... is disabled.
- \* The catalog tool CATJoin won't work without a key file.

You can read about how to get a personal key file in How to Register.

### 1.47 ImagedeskE.guide/M55

Hints on usage

Memory shortages

Starting with ImageDesk 2.0 catalogs will be held in memory, which is the basis for a quick turn over of screen pages. This additionally memory consumption can cause memory shortages on lower equipped systems. In this case you'd better use an older version for creating catalogs where it is recommended that you set max. entries per catalog to a low level. Catalogs created in such a way are fully compatible with ImageDesk 2.0.

Using XPK

Of course, it is every users decision wether he use XPK or not. Despite a short delay while loading and saving catalog files, XPK provides nothing but advantages. The files will be shrunk to 35% of their original size on the average. This shrink factor may be brougt down to 25% if certain XPK mode and efficency have been choosen. Furthermore, XPK provides password protection for catalog files. Yet for all, that it has to be considered, your password is stored unencrypted in the prefs file and could be read by anyone who has access to the computer system. The following XPK methods are very useful.

- SHRI provides very high packing rates
- RDCN provides very fast packing

ImagedeskE 25 / 63

Caution: Don't use xpack for packing or repacking catalog files, ImageDesk won't be able to read them then. Use CATRepack instead.

#### Online Help

-----

ImageDesk does not support an internal online help function, but this could be done external very simply:

check the tooltypes in the icon of the hypertext document ImageDesk.guide. If it has not been done before, set a tooltype variable to PUBSCREEN=IMAGEDESK.

If you need help after ImageDesk has been started you have to switch to the Workbench Screen ( $\langle Left-Amiga \rangle + \langle m \rangle$ ) and double-click the icon ImageDesk.guide.

#### ImageDesk Windows

\_\_\_\_\_

Everytime the current configuration is saved, the size and position of certain ImageDesk windows are saved with it. The last used positions and sizes will be stored here. If the font or screen size has changed in the meantime it may be necessary to override these values for opening the windows properly.

#### Screen Colors

\_\_\_\_\_

ImageDesk uses an optimized color palette. 255 out of 256 possible colors are reserved for figuring the thumbnail images. Therefore it is not possible to let the user choose custom colors for ImageDesk's user interface. Another consequence of this fixed palette are the unusual colors the mouse pointer will get.

#### AREXX scripts

-----

Since I am not what you call a great AREXX programer, most of the contained AREXX scripts are thought to serve as examples. I leave the job of writing larger scripts to the user. Just a few suggestions of things that might be possible for the Default AREXX script:

- Image conversion by the help of PBM
- Addressing a printing utility
- Addressing an image processor
- DOS actions like copy, delete and so on

#### PCD support

\_\_\_\_\_

The PCD support in ImageDesk is rudimentary. I'm sorry, but I can't afford to spend thousands of dollars to get a license and a toolbox for Windows (TM).

ImagedeskE 26 / 63

All the Information on the PCD format I used in ImageDesk, I got from studying pertinent source codes or I found out by myself. If you want to have a more professional Photo CD(TM) support you should consider buying commercial product. Thereby you'll get access to the larger formats 1536x1024, 3072x2048 and partly bigger and to image converting and processing functions.

Changing the 'default project' icon

If you don't like the icons generated by ImageDesk (maybe you need 'MagicWB'-style icons), you just have to change the icon named ID\_DefProjIcon(.info). This could be done with pertinent icon tools e.g. IconEd. But you should consider not changing the icon's attributes and also not to fix them.

### 1.48 ImagedeskE.guide/M6\_AREXX

AREXX Port

\*\*\*\*\*

Miscellaneous

Conventions

Command references

# 1.49 ImagedeskE.guide/M61

Miscellaneous

Since version 1.5 ImageDesk consists of an AREXX port. Such an AREXX port has several advantages.

- ImageDesk can be controlled by a script file
- ImageDesk is able to communicate with other programs
- ImageDesk can be controlled by other programs
- It is possible to extend ImageDesks command set

There are several possibilities for starting ImageDesk AREXX scripts.

a. By executing the AmigaDos command "rx <Scriptfile>" in the command line ImagedeskE 27 / 63

- b. Immediately on program start by using ImageDesk's command line arguments (ImageDesk R=<Scriptfile>)
- c. Immediately on program start by using ImageDesk's tooltypes (REXX=<Scriptfile>)
- d. By selecting the menu item "Execute AREXX" in the menu "Project"
- e. By clicking into a thumbnail object (if selected in System Prefs)

### 1.50 ImagedeskE.guide/M62

Conventions

Each AREXX script for ImageDesk which has been started by a) to d) has to begin with the following lines:

AREXX scripts which are thought to be executed on thumbnail click will receive two arguments from ImageDesk.

- \* file name of the corresponding image
- \* image type (IFF, GIF, JPG, PCX, BMP, PCD, PNM or TGA)

Therefore those AREXX programs should begin like this:

```
/* ---- standard startup II (if started via thumbnail click) ---- */
OPTIONS RESULTS

PARSE ARG iname itype
/* ------ */
```

All AREXX commands and keywords if supported have to be in uppercase letters. Up to four arguments are supported. Some of the commands show a different behavior, depending on the number of arguments (for example OPENCAT). Arguments containing spaces have to be quoted. Since AREXX is filtering these quotation marks out of static strings, they have to be forced by embedding the quoted string in "'"s in this case.

Example .....

ImagedeskE 28 / 63

```
OPENCAT '"ram disk:pics.cat"'
```

If a string is stored in an AREXX variable the string has to be embedded explicitely in quotation marks.

```
Example
.....
StringVar = "This is a requester"
IDREQUEST OK '"' | | StringVar | | '"'
```

Some of the AREXX commands will return a result string which can be found in the global AREXX variable "RESULT"

```
Example
.....

GETSYSINFO DESKPLACE
deskplace = RESULT
```

In addition to a result string you will get a return code from from the commands. If a command has been executed properly without an error this will be the value 0. If the number of delivered arguments was not right for a specific command, the return code will be 10. If a command has been canceled by the user or an error occured, you will get a return code of 5. The return code can be requested through the global AREXX variable "RC"

```
Example
.....

IDGETFILE "Select a file"
   if RC > 0 then exit /* User has choosen "cancel" */
   filename = RESULT
```

Boolean values have to be made available as one of the strings "TRUE" or "FALSE" (uppercase!). Commands which return boolean values, will return them as strings, too.

```
Example .....
```

SETVPREFS DITHER TRUE

## 1.51 ImagedeskE.guide/M63

Command references

ABOUTWIN

INFOWIN

ImagedeskE 29 / 63

VPWIN TPWIN IDREQUEST ERRORMSG CLEANDESK VIEWIMAGE VIEWPATH LOADPREFS SAVEPREFS MAKETHUMBNAIL GENTHUMBNAILS DESKTOFRONT DESKTOBACK OPENCAT GENCAT QUIETGENCAT IDGETFILE IDGETPATH GETSPREFS SETSPREFS GETVPREFS SETVPREFS GETTPREFS SETTPREFS GETSYSINFO CLOSEBUF SAVEBUF

SPWIN

ImagedeskE 30 / 63

NEXTPAGE

PREVPAGE

SELECTRANGE

CATBROWSER

# 1.52 ImagedeskE.guide/M631

```
ABOUTWIN
-----
Syntax
.....
ABOUTWIN

Description
.....
Opens the "About" window

Result
.....

NULL

Example
.....
```

ABOUTWIN

# 1.53 ImagedeskE.guide/M632

```
INFOWIN

Syntax

INFOWIN

Description

Opens the "Information" window

Result
```

ImagedeskE 31 / 63

NULL
Example
.....
INFOWIN

# 1.54 ImagedeskE.guide/M633

SPWIN

Syntax

SPWIN

Description

Opens the "System Prefs" window

Result

NULL

Example

SPWIN

# 1.55 ImagedeskE.guide/M634

VPWIN
---Syntax
.....
VPWIN
Description
.....
Opens the "Viewer Prefs" window
Result
.....

ImagedeskE 32 / 63

NULL
Example
.....

# 1.56 ImagedeskE.guide/M635

```
TPWIN

Syntax

TPWIN

Description

Opens the "Thumbnail Prefs" window

Result

NULL

Example

TPWIN
```

# 1.57 ImagedeskE.guide/M636

```
IDREQUEST
------
Syntax
.....

IDREQUEST <Gadget1>|<Gadgeet2>|...|<Gadget0> <Text>

Description
.....

Opens an intuition requester containing the body <Text> and the button texts <Gadget1>, <Gadget2>,..., <Gadget0>.
Result
```

ImagedeskE 33 / 63

```
Number of selected gadget (1,2,...,0) (Integer).
Example
......

IDREQUEST "YES|NO" '"Do you want to exit?"'
if( Result = 1 ) then exit
```

# 1.58 ImagedeskE.guide/M637

```
ERRORMSG
------

Syntax
.....

ERRORMSG <Text>

Description
.....

Opens ImageDesk's standard error requester, containing the error message <Text>.

Result
.....

NULL

Example
.....

ERRORMSG '"Last command failed!"'
```

# 1.59 ImagedeskE.guide/M638

```
CLEANDESK
-----
Syntax
.....
CLEANDESK

Description
......

Removes all thumbnail objects from the desk.
```

ImagedeskE 34 / 63

```
Result
.....
NULL
Example
.....
CLEANDESK
```

# 1.60 ImagedeskE.guide/M639

```
VIEWIMAGE
------

Syntax
.....

VIEWIMAGE [<FileName>]

Description
......

If <FileName> is given the corresponding image will be displayed.
Otherwise you will be prompted for an image file by a file requester.

Result
.....

NULL

Example
......

VIEWIMAGE
```

# 1.61 ImagedeskE.guide/M63A

```
VIEWPATH
-----

Syntax
.....

VIEWPATH [<Path> [<Pattern>]]

Description
......
```

ImagedeskE 35 / 63

If <Path> and <Pattern> were given all known image files which match the pattern will be displayed. If <Pattern> was not specified the default pattern "#?" will be used. Without any argument you will be prompted for path and pattern by a requester.

```
Result
.....

NULL

Example
.....

VIEWPATH "work:pics/gif" "#?.gif"
```

# 1.62 ImagedeskE.guide/M63B

```
LOADPREFS
------

Syntax
.....

LOADPREFS [<FileName>]

Description
......

Tries to read the configuration file <FileName>. If <FileName> is missing you will be prompted for one by a file requester.

Result
.....

NULL

Example
......

LOADPREFS "ImageDesk.idprefs"
```

# 1.63 ImagedeskE.guide/M63C

```
SAVEPREFS

Syntax

SAVEPREFS [<FileName>]
```

ImagedeskE 36 / 63

Description
.....

Tries to save the current configuration under the name <FileName> if specified. Otherwise you will be requested for a file name.

Result
.....

NULL

Example
......

SAVEPREFS

## 1.64 ImagedeskE.guide/M63D

# 1.65 ImagedeskE.guide/M63E

MAKETHUMBNAIL

GENTHUMBNAILS
Syntax

ImagedeskE 37 / 63

```
GENTHUMBNAILS [<Path> [<Pattern>]]

Description
........

If <Path> and <Pattern> were given for all known image files which match the pattern a thumbnail object will be generated. If <Pattern> was not specified the default pattern "#?" will be used. Without any argument you will be prompted for path and pattern by a requester.

Result
.....

NULL

Example
.....

GENTHUMBNAILS "work:pics/gif" "#?.gif"
```

## 1.66 ImagedeskE.guide/M63F

```
DESKTOFRONT

Syntax

DESKTOFRONT

Description

Switches ImageDesk's screen into front.

Result

DESKTOFRONT

DESKTOFRONT
```

# 1.67 ImagedeskE.guide/M63G

DESKTOBACK

ImagedeskE 38 / 63

```
Syntax
.....

DESKTOBACK

Description
......

Switches ImageDesk's screen to back.

Result
.....

NULL

Example
.....

DESKTOBACK
```

# 1.68 ImagedeskE.guide/M63H

```
OPENCAT
-----

Syntax
.....

OPENCAT [<FileName>]

Description
......

If a file name was given ImageDesk tries to open a thumbnail catalog file. Otherwise you will be prompted for a file name.

Result
.....

NULL

Example
......

OPENCAT "work:catalogs/gifpics.cat"
```

# 1.69 ImagedeskE.guide/M63I

ImagedeskE 39 / 63

```
GENCAT
Syntax
. . . . . .
GENCAT [<FileName> [<Path> [<Pattern>]]]
Description
. . . . . . . . . . .
Generates a thumbnail catalog file with the name <FileName> for all
known images in <Path> which match the pattern <Pattern>. If <Pattern>
was not specified the default pattern "#?" will be used. If GENCAT is
called with <FileName> only, ImageDesk asks for path and pattern.
Without any argument you will additionally be asked for a file name.
Result
. . . . . .
NULL
Example
. . . . . . .
     GENCAT "work:catalogs/gifpics.cat" "work:pics/gif" "#?.gif"
```

## 1.70 ImagedeskE.guide/M63J

```
QUIETGENCAT
------
Syntax
.....

QUIETGENCAT [<FileName> [<Path> [<Pattern>]]]

Description
......

Same behavior as GENCAT but QUIETGENCAT will not display the generated thumbnail images on the desk.

Result
.....

NULL

Example
......

QUIETGENCAT "work:cat/gifpics.cat" "work:pics/gif" "#?.gif"
```

ImagedeskE 40 / 63

# 1.71 ImagedeskE.guide/M63K

```
IDGETFILE
-----------
Syntax
.....

IDGETFILE <Title>

Description
.....
Opens a file requester with the title text <Title>.

Result
.....
Choosen file name or NULL

Example
.....
IDGETFILE '"Please choose a file"'
```

## 1.72 ImagedeskE.guide/M63L

```
IDGETPATH
-------

Syntax
.....

IDGETPATH <Title>

Description
.....

Opens a path requester with the title text <Title>.

Result
.....

Choosen path or NULL

Example
.....

IDGETPATH '"Please Choose a path"'
```

ImagedeskE 41 / 63

## 1.73 ImagedeskE.guide/M63M

```
GETSPREFS
Syntax
. . . . . .
GETSPREFS <KeyWord>
Description
. . . . . . . . . . .
Supplies the value of a single system prefs adjustment. The result
type depends on <KeyWord>. Valid keywords are:
   - PROJECTICONS (-> SystemPrefs "Save Project Icons")
   - PRINTCOMMAND (-> SystemPrefs "Print Execution Command")
                   (-> SystemPrefs "Use Xpk for Catalogs")
   - USEXPK
   - XPKPACKER
                  (-> SystemPrefs "Xpk")
   - XPKPASSWD
                  (-> SystemPrefs "Password")
   - XPKEFFIC
                  (-> SystemPrefs "Xpk Efficiency")
   - OUTWIN
                  (-> SystemPrefs "Output Window")
   - MAXENTRIES
                  (-> SystemPrefs "Max Entries per catalog")
                  (-> SystemPrefs "Default AREXX Script")
   - DEFAREXX
   - DEFACTION
                 (-> SystemPrefs "Default Action")
Result
. . . . . .
Depends on the keyword
   - PROJECTICONS (BOOLEAN)
   - PRINTCOMMAND (BOOLEAN)
   - USEXPK
                  (BOOLEAN)
   - XPKPACKER
                   (STRING)
   - XPKPASSWD
                   (STRING)
   - XPKEFFIC
                   (INTEGER)
   - OUTWIN
                   (STRING)
   - MAXENTRIES
                   (STRING)
```

ImagedeskE 42 / 63

```
- DEFAREXX (STRING)
- DEFACTION ("REQ", "VIW" or "REX")

Example
......

GETSPREFS MAXENTRIES
```

## 1.74 ImagedeskE.guide/M63N

```
SETSPREFS
_____
Syntax
. . . . . .
SETSPREFS <KeyWord> <Value>
Description
. . . . . . . . . . .
Sets a single system prefs adjustment to <Value> (see also GETSPREFS).
The argument type of <Value> depends on the argument <KeyWord>. Valid
keywords are:
   - PROJECTICONS (BOOLEAN)
   - PRINTCOMMAND (BOOLEAN)
   - USEXPK
                  (BOOLEAN)
   - XPKPACKER
                  (STRING)
   - XPKPASSWD
                  (STRING)
   - XPKEFFIC
                  (INTEGER)
   - OUTWIN
                   (STRING)
   - MAXENTRIES
                   (STRING)
   - DEFAREXX
                   (STRING)
                  ("REQ", "VIW" or "REX")
   - DEFACTION
Result
. . . . . .
NULL
Example
. . . . . . .
```

ImagedeskE 43 / 63

SETSPREFS MAXENTRIES 50

## 1.75 ImagedeskE.guide/M63O

```
GETVPREFS
Description
. . . . . . . . . . .
Supplies the value of a single viewer prefs adjustment. The result
type depends on <KeyWord>. Valid keywords are:
   - DSCREENS (-> ViewerPrefs "Display Screens")
   - DSIZE
              (-> ViewerPrefs "Display Size")
               (-> ViewerPrefs "Dither 8-bit Displays")
   - DITHER
  - ORIGPAL
               (-> ViewerPrefs "Use Original Palette")
   - DELAY
              (-> ViewerPrefs "Delay")
   - VIEWERxxx (1) (-> Viewerprefs/MX Gadgets for choosing one of
     "custom screen", "external" or "window")
   - EXTCOMxxx (-> ViewerPrefs/String Gadgets for external viewers)
Result
. . . . . .
Depends on the keyword
   - DSCREENS ("ASC", "REQ" oder "GLB")
              ("ORIGINAL", "SMALL" oder "Tiny")
   - DSIZE
   - DITHER
               (BOOLEAN)
  - ORIGPAL
             (BOOLEAN)
   - DELAY
               (INTEGER)
   - VIEWERxxx ("CSC", "EXT" or "WIN")
   - EXTCOMxxx (STRING)
Example
. . . . . . .
     GETVPREFS DITHER
----- Footnotes -----
```

ImagedeskE 44 / 63

(1) xxx stands for IFF, GIF, JPG, PCX, BMP, PCD, PNM or TGA

## 1.76 ImagedeskE.guide/M63P

```
SETVPREFS
Syntax
. . . . . .
SETVPREFS <KeyWord> <Value>
Description
. . . . . . . . . . .
Sets a viewer prefs adjustment to <Value> (see also GETVPREFS). The
argument type of <Value> depends on the argument <KeyWord>. Valid
keywords are:
   - DSCREENS ("ASC", "REQ" oder "GLB")
              ("ORIGINAL", "SMALL" oder "Tiny")
   - DSIZE
   - DITHER
               (BOOLEAN)
   - ORIGPAL (BOOLEAN)
   - DELAY
              (INTEGER)
   - VIEWERxxx ("CSC", "EXT" or "WIN")
   - EXTCOMxxx (STRING)
Result
. . . . . .
NULL
Example
. . . . . . .
     SETVPREFS DSIZE SMALL
```

# 1.77 ImagedeskE.guide/M63Q

GETTPREFS

Syntax

ImagedeskE 45 / 63

```
. . . . . .
GETTPREFS <KeyWord>
Description
. . . . . . . . . . .
Supplies the value of a single thumbnail prefs adjustment. The result
type depends on <KeyWord>. Valid keywords are:
   - DITHER
                 (-> ThumbnailPrefs "Dither Thumbnail Images")
                (-> ThumbnailPrefs "Show File Names")
   - SHOWNAMES
   - HIQUALITY (-> ThumbnailPrefs "HiQuality")
   - TSIZE
                (-> ThumbnailPrefs "Thumbnail Size")
Result
. . . . . .
Depends on the keyword
   - DITHER
                 ("NONE", "FLOYD" or "ORDERED")
   - SHOWNAMES
                (BOOLEAN)
   - HIQUALITY
                (BOOLEAN)
                 ("SMALL", "STD", "BIG", "HUGE" or "XLARGE")
   - TSIZE
Example
. . . . . . .
     GETTPREFS DITHER
```

## 1.78 ImagedeskE.guide/M63R

```
SETTPREFS
------

Syntax
.....

SETTPREFS <KeyWord> <Value>

Description
.....

Sets a thumbnail prefs adjustment to <Value> (see also GETTPREFS). The argument type of <Value> depends on the argument <KeyWord>. Valid keywords are:

- DITHER ("NONE", "FLOYD" or "ORDERED")
```

ImagedeskE 46 / 63

```
- SHOWNAMES (BOOLEAN)
- HIQUALITY (BOOLEAN)
- TSIZE ("SMALL", "STD", "BIG", "HUGE" or "XLARGE")

Result
.....

NULL

Example
.....

SETTPREFS TSIZE STD
```

## 1.79 ImagedeskE.guide/M63S

```
GETSYSINFO
Syntax
. . . . . .
GETSYSINFO <KeyWord>
Description
. . . . . . . . . . .
Supplies the value of a specified system state variable. The result
type depends on <KeyWord>. Valid keywords are:
   - VERSION
               (supplies ImageDesk's current version number)
               (tells the graphics mode e.g. "CyberGfx")
  - GFXMODE
  - DESKSPACE (tells how many thumbnails currently fits on the desk)
   - THUMBSUSED (tells how many thumbnails are currently in use)
Result
. . . . . .
Depends on the keyword
   - VERSION
               (STRING)
   - GFXMODE
               (STRING)
   - DESKSPACE (INTEGER)
   - THUMBSUSED (INTEGER)
```

ImagedeskE 47/63

```
Example ......

GETSYSINFO VERSION
```

# 1.80 ImagedeskE.guide/M63T

```
CLOSEBUF

Syntax
.....

CLOSEBUF

Description
......

If a catalog buffer is active it will be closed and its allocated memory will be freed.

Result
.....

NULL

Example
......

CLOSEBUF
```

# 1.81 ImagedeskE.guide/M63U

```
SAVEBUF
-----

Syntax
.....

SAVEBUF [<FileName>]

Description
......

Saves the active catalog buffer into one single file. If <FileName> has not been specified a file requester will ask for it.

Result
.....
```

ImagedeskE 48 / 63

```
NULL
Example
.....
SAVEBUF "work:catalogs/gifpics.cat"
```

# 1.82 ImagedeskE.guide/M63V

```
NEXTPAGE
-------
Syntax
.....
NEXTPAGE

Description
......

Turns to the next screen page within the catalog buffer.

Result
.....

NULL

Example
.....

NEXTPAGE
```

# 1.83 ImagedeskE.guide/M63W

```
PREVPAGE
-----
Syntax
.....

PREVPAGE

Description
.....

Turns to the previous screen page within the catalog buffer.

Result
.....
```

ImagedeskE 49 / 63

NULL
Example
.....
PREVPAGE

## 1.84 ImagedeskE.guide/M63X

```
SELECTRANGE

Syntax

SELECTRANGE

Description

Opens a special requester which enables you to select a range within the catalog buffer. All thumbnails of this range will be then shown. afterwards.

Result

NULL

Example

SELECTRANGE
```

# 1.85 ImagedeskE.guide/M63Y

```
CATBROWSER
------

Syntax
.....

CATBROWSER [<FileName>]

Description
......
```

Opens the window of the Catalog Browser. See also Catalog Browser in the menu Navigate. If  $\langle FileName \rangle$  has not been specified, a file requester will ask you for one.

ImagedeskE 50 / 63

Result
.....

NULL

Example
.....

CATBROWSER "work:catalogs/gifpics.cat"

## 1.86 ImagedeskE.guide/M7\_TOOLS

Catalog Tools

\*\*\*\*\*

This distribution contains several CLI-only tools. They serve for touching up catalog files created by ImageDesk. The templates for running such a tool work in accordance with the Commodore style guides. For further explanation take a look into your AmigaDos Manuals.

CATList

CATChPath

CATRepack

CATJoin

CATRemEntry

CATSort

CATSplit

# 1.87 ImagedeskE.guide/M71

CATList
======

Template:
----CATFILE/A, P=PASSWORD/K, F=FULL/S

Description:

ImagedeskE 51 / 63

Lists all entries of an ImageDesk catalog file in the order of their occurrence. This command is very useful to find out which position a specific entry has. To remove an entry, for example, it is necessary to know its position in the catalog file.

#### CATFILE/A

Path and filename of an ImageDesk catalog file.

#### P=PASSWORD/K

If a catalog file was generated by using xpk-password encryption, the corresponding password has to be specified here.

#### F=FULL/S

Besides position and filename, this switch directs CATList to print further attributes of the pictures.

## 1.88 ImagedeskE.guide/M72

CATChPath

=======

Template:

\_\_\_\_\_

CATFILE/A, P=NEWPATH/A

#### Description:

-----

To avoid a repeated thumbnail generation run if a path of an image directory has changed, you should use this program. It changes the content of the pathname in a catalog file to the choices given by the user. As only the header of a catalog file is changed, it is not necessary to specify a password even if it has been encrypted before. In opposition to most of the other catalog tools, CATChPath is a so called 'In Place'-operation. This means, you should better work on a copy of a catalog file to avoid damaging this file if an error occurs.

### CATFILE/A

File name of the ImageDesk catalog to work on.

#### P=NEWPATH

A string which describes the path to a image directory. It won't be checked for validity, so the user is responsible for it beeing correct.

## 1.89 ImagedeskE.guide/M73

ImagedeskE 52 / 63

#### CATRepack

=======

#### Template:

\_\_\_\_\_

CATFILE/A, O=OUTFILE/K, X=XPKMETHOD/K, F=EFFICENCY/N, P=PASSWORD/K

#### Description:

\_\_\_\_\_

If the packing method or packing efficiency of a formerly generated catalog file is to be changed, this command has to be used. For example, you could save your catalog files uncompressed in ImageDesk and pack them afterwards with CATRepack. For security reasons an OUTFILE should be specified.

#### CATFILE/A

File name of the ImageDesk catalog to work on.

#### O=OUTFILE/K

Name for the resulting output file. If this argument ist missing, the original file will be overwritten.

#### X=XPKMETHOD/K

Packing method to be used for the catalog file. Refering to the XPK conventions, this has to be an uppercase, fourletter string. X=NUKE for example would mean, XPK method NUKE has to be used. If this argument is missing or XPK has not been installed the file will be saved without packing.

### F=EFFICENCY/N

Efficiency the XPKMETHOD specified pack method should work with. This has to be a number in the range between 0 and 100. Default value is 50.

### P=PASSWORD/K

If the catalog file has been saved key encrypted the password has to be specified here. This password will also be used for the new output file if XPKMETHOD supports passwords.

# 1.90 ImagedeskE.guide/M74

### CATJoin

\_\_\_\_\_

### Template:

\_\_\_\_\_

CATFILE1/A, CATFILE2/A, AS=TO/K/A, X=XPKMETHOD/K, F=EFFICENCY/N, P=PASSWORD/K

### Description:

\_\_\_\_\_

ImagedeskE 53 / 63

Joins two catalog files to a new one. Provided that you have generated more than one catalog file for a image directory in ImageDesk - maybe to save memory. For later assembly this command has to be used. It is very imortant for CATFILE1 and CATFILE2 to have the same path entry for the image directory. CATJoin won't work if ImageDesk has not been registered - it is the only one of the catalog tools which requires the key file.

#### CATFILE1/A

File name of the first ImageDesk catalog file.

#### CATFILE2/A

File name of the second ImageDesk catalog file.

#### AS=TO/K/A

Name for the output file.

### X=XPKMETHOD/K

Packing method to be used for the output file. Refering to the XPK conventions, this has to be an uppercase, fourletter string. If this argument is missing or XPK has not been installed the file will be saved without packing.

#### F=EFFICENCY/N

Efficiency the XPKMETHOD specified pack method should work with. This has to be a number in the range between 0 and 100. Default value is 50.

### P=PASSWORD/K

If the catalog files has been password encrypted, you have to specify the password here. Unless the two input files use the same password, CATJoin returns with an error. In this case, one of them has to be adjusted with CATRepack to the other one. This password will also be used for the output file.

# 1.91 ImagedeskE.guide/M75

С	Α	Τ	R	е	m	Ε	n	t	r	У
_	_	_	_	_	_	_	_	_	_	_

### Template:

-----

 $\texttt{CATFILE/A, E=ENTRY/N/A, O=OUTFILE/K, X=XPKMETHOD/K, F=EFFICENCY/N, P=PASSWORD/K, ASSWORD/K, ASS$ 

### Description:

\_\_\_\_\_

CATRemEntry removes the entry with the position number ENTRY from a catalog file. This could be necessary to re-establish the consistancy between the catalog file and the contents of the image directory. By help of CATList you can find out the entry number you want to know. The other arguments show the same behavior as they do in CATRepack.

ImagedeskE 54 / 63

#### CATFILE/A

File name of the ImageDesk catalog to work on.

#### E=ENTRY/N/A

Postition of the entry to remove.

#### O=OUTFILE/K

Name for the resulting output file. If this argument is missing the original file will be overwritten.

#### X=XPKMETHOD/K

Packing method to be used for the output file. Refering to the XPK conventions, this has to be an uppercase, fourletter string. If this argument is missing or XPK has not been installed the file will be saved without packing.

### F=EFFICENCY/N

Efficiency the XPKMETHOD specified pack method should work with. This has to be a number in the range between 0 and 100. Default value is 50.

#### P=PASSWORD/K

If the catalog file has been saved key encrypted the password has to be specified here. This password will also be used for the new output file if XPKMETHOD supports passwords.

## 1.92 ImagedeskE.guide/M76

#### CATSort

======

#### Template:

\_\_\_\_\_

CATFILE/A, O=OUTFILE/K, X=XPKMETHOD/K, F=EFFICENCY/N, P=PASSWORD/K

#### Description:

\_\_\_\_\_

Sorts the thumbnail entries of the catalog CATFILE in lexicographical order of the pictures file names.

### CATFILE/A

File name of the ImageDesk catalog to work on.

### O=OUTFILE/K

Name for the resulting output file. If this argument is missing the original file will be overwritten.

#### X=XPKMETHOD/K

Packing method to be used for the output file. Refering to the XPK conventions, this has to be an uppercase, fourletter string. If this argument is missing or XPK has not been installed the file

ImagedeskE 55 / 63

will be saved without packing.

#### F=EFFICENCY/N

Efficiency the XPKMETHOD specified pack method should work with. This has to be a number in the range between 0 and 100. Default value is 50.

### P=PASSWORD/K

If the catalog file has been saved key encrypted the password has to be specified here. This password will also be used for the new output file if XPKMETHOD supports passwords.

## 1.93 ImagedeskE.guide/M77

### CATSplit

======

### Template:

-----

CATFILE/A, E=MAXENTRIES/N/A, O=OUTFILE/K, X=XPKMETHOD/K, F=EFFICENCY/N, P=PASSWORD/K

### Description:

-----

Splits the input catalog CATFILE into several smaller catalogs. The resulting catalogs will have MAXENTRIES at most.

#### CATFILE/A

File name of the ImageDesk catalog to work on.

#### E=MAXENTRIES/N/A

Number of thumbnails a resulting catalog should contain at the most.

### O=OUTFILE/K

Name for the resulting output file. If this argument is missing the original file will be overwritten.

#### X=XPKMETHOD/K

Packing method to be used for the output file. Refering to the XPK conventions, this has to be an uppercase, fourletter string. If this argument is missing or XPK has not been installed the file will be saved without packing.

### F=EFFICENCY/N

Efficiency the XPKMETHOD specified pack method should work with. This has to be a number in the range between 0 and 100. Default value is 50.

#### P=PASSWORD/K

If the catalog file has been saved key encrypted the password has to be specified here. This password will also be used for the new output file if XPKMETHOD supports passwords.

ImagedeskE 56 / 63

## 1.94 ImagedeskE.guide/M8\_REGIS

As you may have noticed, ImageDesk is a shareware product. Nearly all functions are available for testing without paying any money. If you think ImageDesk is worth the amount of 30 DM or \$20,-, refer to me for your personal key file. If you want me to ship ImageDesk via airmail, you have to include an additional \$10 (the airmail postage is 16 DM!). Please notice, airmail shipping makes no sense if you live in europe.

The key file method offers the advantage of enjoying the whole functionality of new ImageDesk releases immediately. You do not have to wait until I send you a new fully featured version.

Besides the key file, you'll get the latest release of the ImageDesk distribution and a printed manual.

To get registered for ImageDesk, please print the file OrderForm on your printer (if no printer is available, write off this text), fill up this form and send it to the given address. I will endeavor to act upon your registration within two weeks after I get the register form and the shareware fee. In most cases it will be done faster. Prospectively the key files will be shipped by (snail)mail.

The author reserves the right, to not accept register requests.

## 1.95 ImagedeskE.guide/M9\_UPDAT

Updates \*\*\*\*\*

When you become a registered user, you will get the latest release of ImageDesk together with your personal key file. Thereby, you are independent from direct support by the author. You'll get the latest releases from Aminet (eventually other PD archives, too) instead.

If you do not have the possibility to get ImageDesk this way you can get it directly from the author. In this case, send me a letter and include 5 DM or \$5 if you do not live within the EU. This offer is available to registered users only.

## 1.96 ImagedeskE.guide/MA\_RIGHT

ImagedeskE 57 / 63

Legal Stuff

\*\*\*\*\*

Liability

Distribution

Trademarks

Copyright

## 1.97 ImagedeskE.guide/MA1

Liability

THERE IS NO WARRANTY FOR THE PROGRAM, TO THE EXTENT PERMITTED BY APPLICABLE LAW. EXCEPT WHEN OTHERWISE STATED IN WRITING THE COPYRIGHT HOLDER AND/OR OTHER PARTIES PROVIDE THE PROGRAM "AS IS" WITHOUT WARRANTY OF ANY KIND, EITHER EXPRESSED OR IMPLIED, INCLUDING, BUT NOT LIMITED TO, THE IMPLIED WARRANTIES OF MERCHANTABILITY AND FITNESS FOR A PARTICULAR PURPOSE. THE ENTIRE RISK AS TO THE QUALITY AND PERFORMANCE OF THE PROGRAM IS WITH YOU. SHOULD THE PROGRAM PROVE DEFECTIVE, YOU ASSUME THE COST OF ALL NECESSARY SERVICING, REPAIR OR CORRECTION.

IN NO EVENT UNLESS REQUIRED BY APPLICABLE LAW OR AGREED TO IN WRITING WILL ANY COPYRIGHT HOLDER, OR ANY OTHER PARTY WHO MAY REDISTRIBUTE THE PROGRAM AS PERMITTED ABOVE, BE LIABLE TO YOU FOR DAMAGES, INCLUDING ANY GENERAL, SPECIAL, INCIDENTAL OR CONSEQUENTIAL DAMAGES ARISING OUT OF THE USE OR INABILITY TO USE THE PROGRAM (INCLUDING BUT NOT LIMITED TO LOSS OF DATA OR DATA BEING RENDERED INACCURATE OR LOSSES SUSTAINED BY YOU OR THIRD PARTIES OR A FAILURE OF THE PROGRAM TO OPERATE WITH ANY OTHER PROGRAMS), EVEN IF SUCH HOLDER OR OTHER PARTY HAS BEEN ADVISED OF THE POSSIBILITY OF SUCH DAMAGES.

## 1.98 ImagedeskE.guide/MA2

Distribution

It is allowed to distribute ImageDesk on any data medium and to make it available on bulletin boards or other network compounds, if the directory structure of the original Aminet release will be kept. No file may be added, removed or exchanged.

It is of course allowed for you to distribute ImageDesk in a packed

ImagedeskE 58 / 63

archive file. It is also allowed to levy copy charges for the distribution on floppy disks or CD-ROMs, as long as it has stated clearly to the user, that he has not payed for the shareware fee, hereby. It is not allowed to copy, distribute or generate key files for ImageDesk without a written permission from the author (hello pirate BBS sysops).

Special versions

If you want me to program a special version of ImageDesk e.g. for the management of commercial image archive CD-ROMs, you should try to contact me.

## 1.99 ImagedeskE.guide/MA3

Trademarks

Workbench (TM), Intutition(TM) and Amiga (TM) are registered trademarks of der ESCOM AG Bochum, Deutschland.

GIF(TM) and "Graphics Interchange Format"(TM) are registered trademarks of Compuserv Inc., Ohio, USA.

PCD(TM) and "Photo CD"(TM) are registered trademarks of Kodak Corp.

Windows (TM) is a registered trademark of Microsoft Corp.

## 1.100 ImagedeskE.guide/MA4

Copyright

ImageDesk, the accompanying files and the ImageDesk manual is Copyright (C) 1994-1995, Reinhard Haslbeck. All Rights reserved.

The JPEG codec is Copyright c 1994 Christoph Feck, TowerSystems. All Rights Reserved. It is based in part on the work of the Independent JPEG Group.

# 1.101 ImagedeskE.guide/MB\_HISTO

History \*\*\*\*\*

0.97 Beta

ImagedeskE 59 / 63

\_\_\_\_\_

First beta release.

#### 0.98 Beta

\_\_\_\_\_

\* Now the default public screen is left to the workbench as long as it is not necessary for ImageDesk to declare its screen to the default publicscreen.

- \* Before closing the screen, ImageDesk now checks if other applications have opened their windows on ImageDesk's publicscreen.
- \* Don't try to load IFF-ILBM images with unknown compression types anymore.
- \* File names for the external viewers may contain spaces.
- \* The slidergadgets in the Load Catalog control window are now managed correctly.
- \* A few catalog file tools have been added (CATList, CATChPath, CATRepack, CATJoin and CATRemEntry).

### 1.0 - first public release

\_\_\_\_\_\_

- \* Added internal window viewer.
- \* Removed small bug in the BMP reader.
- \* System font will be opened correctly now.
- \* Added dither option for 8-bit displays.

#### 1.01

---

- \* Fixed bug: Village Screenmode requester sometimes has been opened on the workbench screen.
- \* Fixed bug in the JPEG Picasso viewer: 8-bit JPEGs were displayed incorrectly on the 8-bit screens.
- \* Fixed a wrong palette entry in the 8-bit Picasso viewer.
- $\star$  Improved display speed of the window viewer for truecolor images.

### 1.02

\_\_\_\_

- \* Added Scrollbars to the window viewer.
- 1.1

\_\_\_

ImagedeskE 60 / 63

- \* Added Switch 'Use Original Palette' for the window viewers.
- \* Now supports and generates project icons for catalogs.

### 1.11

\_\_\_\_

- \* Thumbnail generation from 4-bit BMPs reported an error Fixed.
- \* Now The name of the screen is displayed instead of the ID in the System Prefs window.

#### 1.12

\_\_\_

\* 'Default Public Screen' has not been set back to workbench if the Picasso screenrequester has been used - Fixed.

### 1.2

\_\_\_

- \* Fixed bug: If no complete path was specified for a catalog file to be generated, some problems could have been arised while saving.
- $\star$  CyberGraphics and standard 8 bit intuition screens are supported.
- \* The state of Show Image Infos is stored in the prefs file.
- \* The information window now shows the current graphics board mode.
- \* Added new menu item Ask Before Cleaning Desk.
- \* Open Catalog now branches into subitems: Selectable and Quick.
- \* Added new menu item Mark & Delete for multiple thumbnail removal.
- \* Changed (Improved?) most of the screen displaying routines.
- \* The image information window now shows the path of the file too.

### 1.21

\_\_\_\_

- $\star$  The number of entries per catalog is now selectable in the range of 3 and 600.
- $\star$  It is now possible to interrupt the internal viewers at any time.
- \* A few internal changes.

#### 1.22

\_\_\_\_

- \* Removed problems in conjunction with MFR.
- \* Fixed bug in the window viewers which caused a very high CPU-load factor.

ImagedeskE 61 / 63

\* Compacted program code in the Picasso screen viewers.

#### 1.23

\* IFF DCOL (Direct COLor) chunks are supported now.

# 1.3

- \* Fixed bug: The ILBM decoder had problems reading truecolor images which contained additional palette information.
- \* Fixed problem of reading ILBMs containing ANNO Chunks with a wrong Chunk length field.
- $\star$  Now it is possible to have file names being rendered below the thumbnail images.

## 1.4

- \* Added Thumbnail Prefs window.
- \* Now supports further thumbnail sizes.
- \* Uses own font for thumbnail text.
- \* New option: Print Execution Command.
- \* Prefs windows retouched.
- \* Changed prefs file structure.
- \* New catalog file structure.
- $\star$  Adapted all Catalog Tools to the new structure.

### 1.41

\* Fixed size and alignment problems on temporary rastports.

### 1.42

- $\star$  Support for environment variable KEYPATH added which specifies the location of the key file.
- 1.5

- \* Integrated AREXX Port.
- \* Increased GIF decoding speed (twice as fast).

ImagedeskE 62 / 63

- \* ImageDescriptor instead of ScreenDescriptor is used for size determination of GIF thumbnails now.
- \* Removed several smaller bugs.

## 1.6

- \* Now executes AREXX programs on thumbnail click.
- \* Enhanced hotkey handling.
- \* New option HiQuality.
- \* Further AREXX commands.
- \* Enhanced slider gadget handling.
- \* File requester attributes are stored in the prefs now.
- \* Larger thumbnail sizes possible.
- \* Config will be saved before ImageDesk exits.
- \* Bug in the PCX reader removed.
- \* Reduced stack consumption.

#### 2.0

- \* New structured menu.
- \* Catalogs are held in memory.
- \* Fast, screenwise turn over within the catalog buffer.
- \* Introduction of the Catalog Browsers.
- \* Significant speed improvement when figuring the thumbnail images.
- $\star$  New option for dithering Floyd Steinberg.
- \* Full tooltype support for Project-Icons.
- \* Takes care of IFFs aspect ratio.
- \* Optionally writes an error report.
- $\star$  Introduction of new Catalog Tools CATSort and CATSplit.
- \* New AREXX commands.
- \* Removed several bugs.

ImagedeskE 63 / 63

## 1.102 ImagedeskE.guide/MC\_THANX

Thanks

The following people I have to thank a lot. Without them, ImageDesk would not exist (at least not in this appearance).

Christoph Feck, Matthias Meixner, Markus Wild, Urban Dominik Müller, Reinhard Spisser und Sebastiano Vigna, Erik Gerl, Christian Herzinger, Thomas Kummer, Jernej Pecjak, Christian Rattei, Michael Böhmer, Martin Pfingstl, Renate Valenta, Frank Mariak, Dan Zerkle, Jocelyn Levac, Ignaz Kellerer, Matthias Scheler, Dan 'Alan' Fraser and many others for their suggestions and bug reports.

## 1.103 ImagedeskE.guide/MD\_AUTOR

Author \*\*\*\*

Reinhard Haslbeck Spirknerstr. 7 84137 Vilsbiburg

FR GERMANY

Tel. +49 (0)8741/91212 Fax. +49 (0)8741/7140